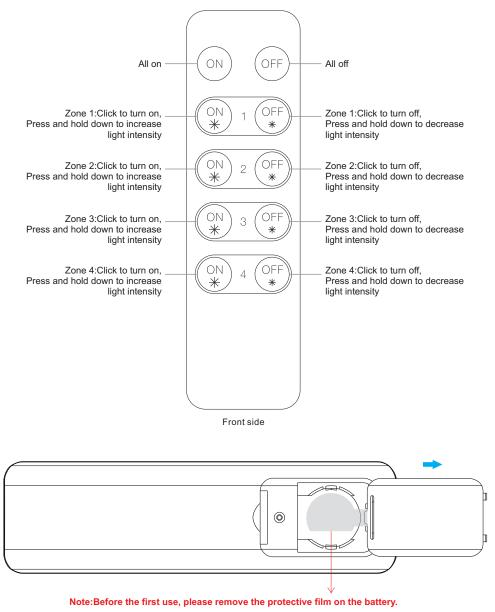
RF Single Color Remote Controller

Important: Read All Instructions Prior to Installation

Function introduction



Product Data

09.283K4.04270

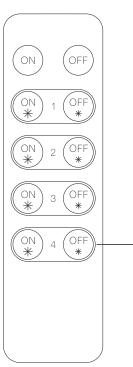
Output	RF signal
Operation Frequency	868/869.5/916.5/434MHz
Power Supply	3V(1xCR2025 battery)
Operating temperature	0-40°C
Relative humidity	8% to 80%
Dimensions	136.3x38.9x10.7mm

- · Control 4 zones of receivers separately
- Single color controller
- · Compatible with all universal series RF receivers
- 1 receiver can be paired by max 8 different remote controls.
- Waterproof grade: IP20


Safety & Warnings

- This device contains a button lithium battery that shall be stored and disposed properly.
 DO NOT expect the device to meisture
- DO NOT expose the device to moisture.

Pair with RF receiver



Step 1:Do wiring the RF receiver according to wiring diagram(please refer to the instruction of RF receiver that you would like to pair with.



Step 2:Click the "Learning Key" button on RF receiver or re-power on the receiver three times continuously to set it into pairing status

Step 3:Choose one zone and click $\overset{\text{ON}}{*}$ or $\overset{\text{OFF}}{*}$ of the zone(e.g. zone 4), LED lights connected with the RF receiver flicker once means the receiver is paired with zone 4 successfully.

After pairing, click or hold $\overset{\text{OFF}}{*}$ or $\overset{\text{OFF}}{*}$ of 1/2/3/4 to control each zone separately

Note: one receiver can be paired with max 8 remote controls.

If you use multiple receivers, you have two choices: Option 1: have all the receivers in the same zone, like zone 1

